

Technical Data Sheet

LOCTITE[®] AA H3410

March 2021

PRODUCT DESCRIPTION

 $\mathsf{LOCTITE}^{\circledast}$ AA H3410 provides the following product characteristics:

Technology	Acrylic
Chemical Type	Methacrylate base
Appearance, (component A)	White Amber
Appearance, (component B)	Black
Appearance (Mixed)	Gray
Components	Two components - requires mixing
Viscosity	Medium, thixotropic
Mix Ratio, by weight (component A:B)	2.81 : 1
Mix Ratio, by volume (component A:B)	4 : 1
Thixotropic	Reduced migration of liquid product after application to substrate
Cure	Room temperature cure
Application	Bonding
Specific Benefits	 Non sagging Excellent impact and peel strength Little or no surface preparation Offers tolerance to off-ratio mixing 100% reactive Excellent environmental resistance Compatible with metal pre-treatment and paint bake cycles

LOCTITE[®] AA H3410 is a two component, room temperature curing methacrylate adhesive system. The product is designed to have excellent bond strength on multiple substrates which includes a variety of metals including galvanized steel, plastics and composites. LOCTITE[®] AA H3410 offers superior peel and impact resistance and is compatible with metal pre¬treatment and paint bake cycles. This adhesive contains 0.25 mm (10 mil) glass beads to insure adequate bondline control.

TYPICAL PROPERTIES OF UNCURED MATERIAL

Component A:

Viscosity, Cone & Plate, @25 °C, mPa s (cP): Cone PP25, Shear Rate 20 s ⁻¹	60,000
Component B:	
Viscosity, Cone & Plate, @25 °C, mPa·s (cP): Cone PP25, Shear Rate 20 s ⁻¹	21,000
Mixed:	
Specific Gravity @ 23°C	1.05
Working Time @ 23 °C, minutes (maximum time before assembly):	
Polyethylene	17
Steel	17
Aluminum	17

TYPICAL CURING PERFORMANCE

Fixture Time

Fixture time is defined as the time to develop a shear strength of 0.1 N/mm². (Adhesive temperature is 23°C. Substrates at indicated temperature.)

Fixture Time, ISO 4587, minutes:	
Galvanized Steel @ 8 °C	23
Galvanized Steel @ 23 °C	18
Galvanized Steel @ 32 °C	18

Tack Free Time

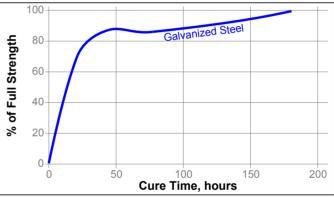
Tack Free Time is the time required to achieve a tack free surface Tack Free Time @23°C, minutes 12

Peak Exotherm Temperature

Peak Exotherm Temperature @ 23 °C, 20 gram mass:	
Peak Temperature Time, minutes	16
Peak Exotherm Temperature, °C	104

Cure Speed vs Substrate

The graph below shows the shear strength developed with time at 23° C on galvanized steel lap shears and tested according to ISO 4587.





TYPICAL PERFORMANCE OF CURED MATERIAL

	58
	65
61	×10 ⁻⁶
30	8×10⁻ ⁶
	4.3
	12.4
	20
N/mm²	13.8
	(2,000)
()* - <i>)</i>	())
inutos @	85°C
inutes @	00 0
N1/ma.ma2	45
	15 (2,210)
(psi)	(2,210)
N/mm²	17
. ,	(2,480)
	18
. ,	(2,610)
,	(2,920)
	14
. ,	(2,080)
	12
(psi)	(1,770)
N/mm²	7
(psi)	(1,040)
N/mm²	9
(psi)	(1,350)
N/mm²	10
(psi)	(1,430)
	30 N/mm² (psi) inutes @ N/mm² (psi) N/mm² (psi) N/mm² (psi) N/mm² (psi) N/mm² (psi) N/mm² (psi) N/mm² (psi) N/mm² (psi)

*Substrate Failure

N/mm²

(psi)

11*

 (1610^{*})

Cured for 5 days @ 23°C

Glass

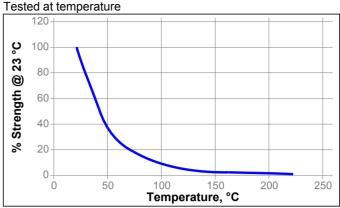
Instrumented Lap Shear Side Impact, modified GM 9751P, k.l/m² · Calvanized Steel (thickness 2.7 mm) 21

Galvanizeu Steel (thickness 2.7 mm)	
Aluminum (thickness 3.2 mm)	8.5
"T" Peel Strength, ISO 11339:	
Aluminum N/mm	3.8
(lb/in)	(22)
Steel N/mm	3.5
(lb/in)	(20)

TYPICAL ENVIRONMENTAL RESISTANCE

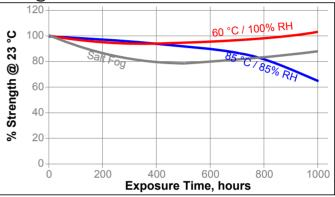
Cured for 5 days @ 23°C Lap Shear Strength ISO 4587: Grit Blasted Mild Steel

Hot Strength



Environmental Aging

Aged at temperature / humidity / condition indicated and tested @ 23 °C



GENERAL INFORMATION

This product is not recommended for use in pure oxygen and/or oxygen rich systems and should not be selected as a sealant for chlorine or other strong oxidizing materials.

For safe handling information on this product, consult the Safety Data Sheet (SDS).

Directions For Use:

Mixing:

- 1. It is recommended that either meter mix equipment or cartridges with static mix nozzles be used to properly ratio and dispense the adhesive.
- 2. For hand mixing, combine Component A and Component B in the correct ratio and mix thoroughly.
- 3. Dual Cartridges: To begin using a new cartridge, remove cartridge cap and dispense a small amount of adhesive, making sure both component A&B are extruding. Attach nozzle and dispense approximately 25 to 50 mm, before applying onto part to be bonded. Partially used cartridges can be stored with the mixing nozzle attached. To reuse, remove and discard old nozzle, attach the new nozzle, dispense approximately 25 to 50 mm, before applying onto part to be bonded.

Bulk Containers: Normally material is dispensed through volumetric metered mixing equipment, attached to static mix nozzles.

4. Once mixed, LOCTITE[®] AA H3410 should achieve a uniform color. This is important!



 Heat buildup during and after mixing is normal. To reduce the likelihood of exothermic reaction or excessive heat buildup, mix less than 100 grams at a time. Mixing smaller amounts will minimize heat buildup.

Applying

- 1. For high strength structural bonds, remove surface contaminants such as paint, oxide films, oils, dust, mold release agents and all other surface contaminants.
- 2. Galvanized steel surface should be free from excessive oxidation (white flake). If oxidation is present, removal is required.
- 3. Extensive surface preparation is not required for LOCTITE[®] AA H3410, and good bonds can be formed on most substrates after a solvent wipe.
- 4. To assure maximum bond strength, surfaces must be mated within the adhesive's open time.
- 5. Use enough material to completely fill the joint when parts are clamped.

Curing

- 1. Cure speeds may vary based on adhesive and substrate temperatures. Reference the peak exotherm and tack free times to better understand curing time trends.
- 2. After the fixture time is achieved the material usually has reached handling strength. For heavy parts handling strength can take longer.
- 3. Parts should be fixed for a minimum period of 24 hours prior to applying a load.

Clean up

- It is important to clean up excess adhesive from the work area and application equipment before it hardens
- 2. Denatured alcohol and many common industrial solvents are suitable for removing uncured adhesive

Storage

Store product in the unopened container in a dry location. Storage information may be indicated on the product container labeling.

Optimal Storage: 8 °C to 21 °C. Storage below 8 °C or greater than 28 °C can adversely affect product properties.

Material removed from containers may be contaminated during use. Do not return product to the original container. Henkel Corporation cannot assume responsibility for product which has been contaminated or stored under conditions other than those previously indicated. If additional information is required, please contact your local Henkel representative.

Product Specification

The technical data contained herein are intended as reference only and are not considered specifications for the product. Product specifications are located on the Certificate of Analysis or please contact Henkel representative.

Approval and Certificate

Please contact a Henkel representative for related approval or certificate of this product.

Data Ranges

The data contained herein may be reported as a typical value. Values are based on actual test data and are verified on a periodic basis.

Temperature/Humidity Ranges: 23 °C / 50% RH = 23 \pm 2 °C / 50 \pm 5% RH

Conversions

 $(^{\circ}C \ge 1.8) + 32 = ^{\circ}F$ kV/mm x 25.4 = V/mil mm / 25.4 = inches μ m / 25.4 = mil N x 0.225 = lb N/mm x 5.71 = lb/in N/mm² x 145 = psi MPa x 145 = psi N·m x 8.851 = lb·in N·m x 0.738 = lb·ft N·mm x 0.142 = oz·in mPa·s = cP

Disclaimer

The information provided in this Technical Data Sheet (TDS) including the recommendations for use and application of the product are based on our knowledge and experience of the product as at the date of this TDS. The product can have a variety of different applications as well as differing application and working conditions in your environment that are beyond our control. Henkel is, therefore, not liable for the suitability of our product for the production processes and conditions in respect of which you use them, as well as the intended applications and results. We strongly recommend that you carry out your own prior trials to confirm such suitability of our product.

Any liability in respect of the information in the Technical Data Sheet or any other written or oral recommendation(s) regarding the concerned product is excluded, except if otherwise explicitly agreed and except in relation to death or personal injury caused by our negligence and any liability under any applicable mandatory product liability law.

In case products are delivered by Henkel Belgium NV, Henkel Electronic Materials NV, Henkel Nederland BV, Henkel Technologies France SAS and Henkel France SA please additionally note the following:

In case Henkel would be nevertheless held liable, on whatever legal ground, Henkel's liability will in no event exceed the amount of the concerned delivery.

In case products are delivered by Henkel Colombiana, S.A.S. the following disclaimer is applicable:

The information provided in this Technical Data Sheet (TDS) including the recommendations for use and application of the product are based on our knowledge and experience of the product as at the date of this TDS. Henkel is not liable for the suitability of our product for the production processes and conditions in respect of which you use them, as well as the intended applications and results. We strongly recommend that you carry out your own prior trials to confirm such suitability of our product.

Any liability in respect of the information in the Technical Data Sheet or any other written or oral recommendation(s) regarding the concerned product is excluded, except if otherwise explicitly agreed and except in relation to death or personal injury caused by our negligence and any liability under any applicable mandatory product liability law.

In case products are delivered by Henkel Corporation or Henkel Canada, Inc.the following disclaimer is applicable:

The data contained herein are furnished for information only and are believed to be reliable. We cannot assume responsibility for the results obtained by others over whose methods we have no control. It is the user's responsibility to determine suitability for the user's purpose of any production methods mentioned herein and to adopt such precautions as may be advisable for the protection of property and of persons against any hazards that may be involved in the handling and use thereof. In light of the foregoing, Henkel Corporation specifically disclaims all warranties expressed or implied, including warranties of merchantability or fitness for a particular purpose, arising from sale or use of Henkel Corporation's products. Henkel Corporation specifically disclaims any liability for consequential or incidental damages of any kind, including lost profits. The discussion herein of various processes or compositions is not to be interpreted as representation that they are free from domination of patents owned by others or as a license under any Henkel Corporation patents that may cover such processes or compositions. We recommend



that each prospective user test his proposed application before repetitive use, using this data as a guide. This product may be covered by one or more United States or foreign patents or patent applications.

Trademark usage

Except as otherwise noted, all trademarks in this document are trademarks of Henkel Corporation in the U.S. and elsewhere. (®) denotes a trademark registered in the U.S. Patent and Trademark Office.

Reference 0

